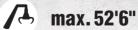


# 450



**⋣** 241 hp

**76,500 - 84,660 lbs** (without attachments)














**(** 











### **TECHNICAL DATA**

**①** 

MHL450	76,500 - 84,660 lbs	
Diesel engine		
Manufacturer and type	EU Stage V / U.S. Tier 4	EU Stage IIIA / U.S. Tier 3 °)
	Deutz TCD 6.1 L6	Deutz TCD2013 L6
Design	6-cylinder in-line	6-cylinder in-line engine
Functionality	4-stroke engine, direct common-rail fuel injection, turbocharger with charge air intercooling, controlled exhaust as recirculation, diesel particle filter with a continuously regenerating system and SCR catalytic converter	4-stroke engine, direct common-rail fuel injection, turbocharger with charge air intercooling
Engine power	241 hp	244 hp
Nominal speed	2000 min <sup>-1</sup>	2000 min <sup>-1</sup>
Displacement	372 cui	439 cui
Cooling system	Water and charge air cooling with temperature controlled fan	speed
Exhaust emission standard	EU Stage V / US Tier 4	EU Stage IIIA / U.S. Tier 3 *)
Fuel tank	83 gal Diesel	83 gal Diesel
Urea tank	8.5 gal AdBlue	
Electrical system		
Alternator	28 V / 100 A	
Operating voltage	24 V	
Battery	$2\times12$ V / 110 Ah / 750 A (in accoordance with EN)	
Lighting	2 x LED floodlights at the front of the machine, rear parking lig	ghts and indicator lights
Travel Drive		
Travel drive all wheel, hydrostatic drive w	rith infinitely variable axial piston motor and directly mounted travel brake	valves, 2-stage power shift system
Travel speed	0-12 mph	
Turning radius	31'2"	
SLEWING GEAR		
Slewing ring	Internally geared double row slewing ring bearing, greasing vi	a automatic lubrication system
Drive	2-stage planetary gear with integrated multi-disc brake	
Uppercarriage swing speed	0 – 7 min <sup>-1</sup> infinitely variable	
Slewing lock	Electrically activated	







 $<sup>^{\</sup>star}$  for markets with little regulation



# **TECHNICAL DATA**

Undercarriage				
Front axle	Steering axle with planetary drive, integrated wet multidisc bra	ake and oscillating lock		
Rear axle	Planetary drive axle with integrated wet multi-disc brake, rigid	ly mounted		
Stabilization	with 4-point stabilizers			
Tires	Pneumatic tires Hauler 16.00-25/32 PR, 4-fold. Further tires av	vailable on request.		
Brakes				
Service brake	Hydraulically activated dual-circuit brake system acting on all	four wheel pairs, lockable		
Parking brake	Electro-hydraulically actuated brake, works on both axles			
Hydraulic system				
Load limit control for energy-efficient operation				
Max. pump flow	2 × 87 gpm			
Max. pressure	4641 / 5221 psi			
Hydraulic oil tank	96.7 gal			
Temperature-dependent fan drive				
Operator's cab				
Cab	windows for best all-round isibility, front window with roller blind ning, separate heat exchangers, fresh and recirculated air filters. I	oor. Reinforced steel structure, soundproofed, heat-insulated panoramic , glass panel in the cabin roof with sliding blind. Heating and air conditio- Multifunction touch display, bottle holder, paper clip and multiple storage ands-free), USB charging station 5V. Vertically adjustable cabin: viewing		
Air-conditioning	Automatic air-conditioning. Infinitely variable heating with 8-speed	d fan, 10 adjustable air nozzles, 3 defroster nozzles.		
Operator's seat		safety belt, lumbar support and headrest. Enables fatigue-free work clination and the arrangement of the seat cushion in relation to the		
Monitoring	hydraulic oil filters, hydraulic oil temperature – coolant and charg	atic monitoring and storage of deviating operating states (e.g. all ge air temperature – diesel particulate filter loading, steering), visual and the multifunction display. Rear view and side view camera on the right		
	EU Stage V	U.S. Tier 4		
Sound levels	Sound power level (outdoor area)	Sound power level (outdoor area)		
	$L_{\scriptscriptstyle WA}$ 98.8 dB(A) (measured) as per directive 2000/14/ EC	L <sub>WA</sub> 101.3 dB(A) (measured) as per directive 2000/14/EC		
	L <sub>wA</sub> 101 dB(A) (guaranteed) as per directive 2000/14/ EC	L <sub>wA</sub> 102 dB(A) (guaranteed) as per directive 2000/14/ EC		
	Sound pressure level (inside the cab) as per the standard ISO 6396 $L_{_{\rm pA}}67~dB(A)$	Sound pressure level (inside the cab) as per the standard ISO 6396 $L_{_{pA}}67dB(A)$		
Vibration	Weighted r.m.s. value of acceleration of upper limbs under 2.5	m/s² (98 in/s²)		
	Weighted effective value of acceleration for the seat and feet under 0.5 m/s² (20 in/s²)			











# **EQUIPMENT**

**①** 

Diesel engine	Standard	Option
Water and charge air cooler	•	
Temperature-dependent fan drive	•	
Reversible fan		•
Direct electronic fuel injection / common rail	•	
DEF injection, passive regeneration	•	
Advanced automatic idle incl. engine shut-off function	•	
ECO and POWER mode	•	
Engine preheating		•
Engine diagnostics interface	•	
Undercarriage		
All-wheel drive	•	
Wet multi-disc brake for all 4 wheels	•	
Front axle oscillating lock	•	
2-speed powershift transmission	•	
4-point stabilizers	•	
Stabilizer cylinder with integrated, double-sided shut-off valve	•	
Tool box	•	
Special paint (customer paint work)		•
Uppercarriage		
Separated cooling system for hydraulic, engine and air-conditioning system	•	
Temperature-dependent fan drive	•	
Reversible fan		•
Automatic central lubrication system	•	
Rear view camera	•	
Side view camera	•	
Travel alarm		•
Electric refuelling pump		•
Lighting protection		•
Special paint (customer paint work)		•











# **EQUIPMENT**

•

Cab	Standard	Option
Vertically adjustable cabin	•	
Safety glass, tinted windows (side, rear), sliding window clear glass	•	
Cabin with all clear glass windows		•
Cabin with penetration resistant glass front (classification P5A)		•
Cabin with bullet-proof glass (classification P8B)		•
Sliding window in cab door	•	
Glass ceiling	•	
Windshield washer system	•	
Washing device for roof window		•
Air-cushioned operator seat with headrest, seatbelt, and lumbar support, consoles that move with the seat	•	
Seat heating Seat heating		•
Joystick steering	•	
Steering column, height and tilt adjustable		•
Automatic air conditioning system	•	
Auxiliary heating incl. Timer		•
Multi-function display	•	
Document net	•	
FOPS Guard		•
Voltage converter 12 V		•
Digital Radio (DAB+, USB, Bluetooth and handsfree system)	•	
12V socket/cigarette lighter		•
Catwalk for cabin, access ladder included		•
Fire extinguisher, dry powder with holder		•
Other equipment		
Close proximity range limiter for dipperstick	•	
Coolant and hydraulic oil level monitoring system	•	
Filter system for attachments	•	•
Hose rupture valve for boom cylinder		•
Hose rupture valve for stick cylinder		•
Overload and working area control		•
Quick coupling on dipperstick	•	•
Stick protection		•
Active cyclone prefilter (TOP AIR)		•
Boom cylinder damping system (piston accumulator)		•
Hydraulic oil preheating		•
Lubrication of the grab suspension by central lubrication system	•	•
Float switch	•	•
Light packages LED		•
LED head lights at the front of the machine		•
Trailer hitch	•	
Fuchs Telematics System, incl. 5 years contract	•	•









































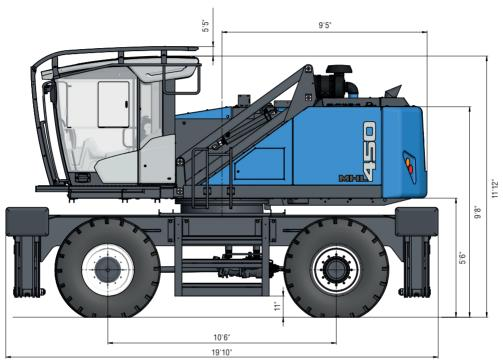
### **DIMENSIONS**

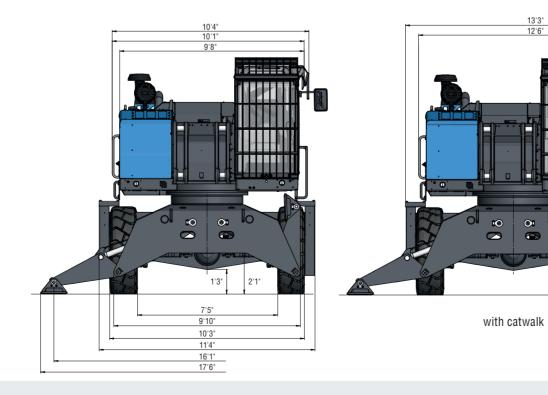
**①** 

### 4-point stabilizers

### Side view

all dimensions in ft & in











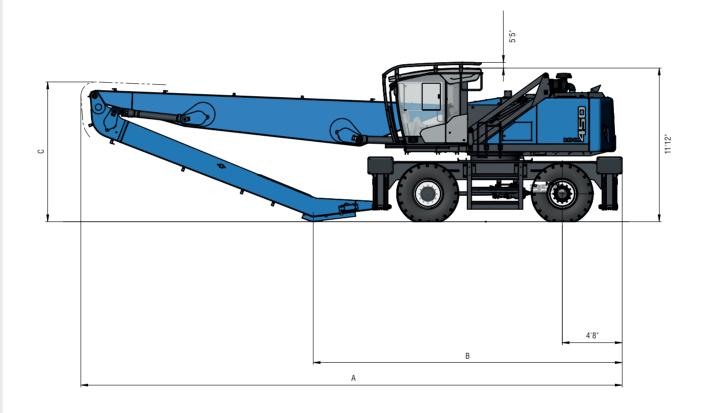


#### (

# TRANSPORT DIMENSIONS

### Side view

all dimensions in ft & in



	45'11"	49'2"	<b>&amp;</b> 52'6'
A	38'4"	42'3"	42'3"
В	22'6"	26'7"	24'1"
С	10'9"	10'11"	10'11"





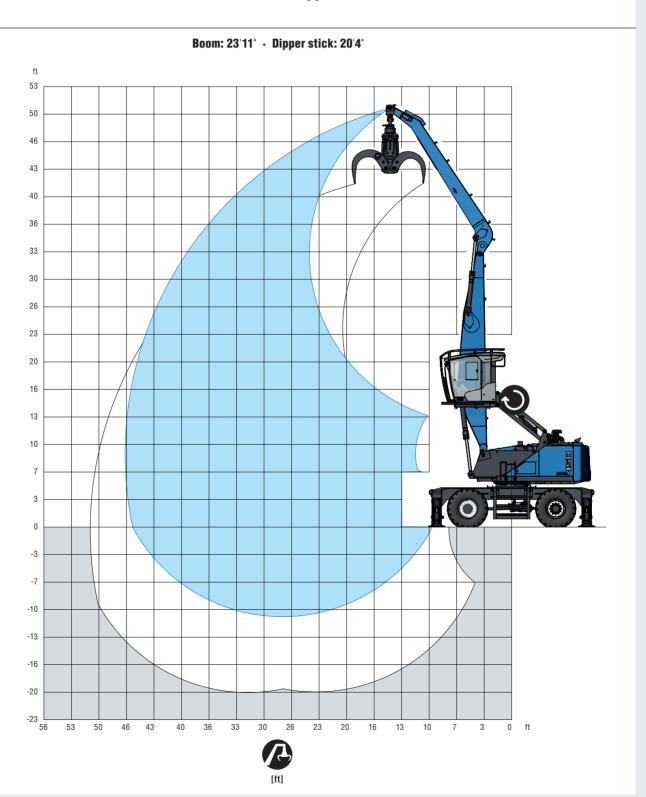






### **REACH**

# $\boldsymbol{45'11''} \text{ with dipper stick}$









14





### **LIFTING CAPACITY**

<b>A</b> j					(B)			
		15 ft	20 ft	25 ft	30 ft	35 ft	40 ft	45 ft
45	ശ <u>~</u> മ			10,000°				
40	ശ <del>_</del> ഖ			13,300°	10,300°			
35	ര <del>_</del> ല			15,000°	13,000°	9,600°		
30	ശ <del>_</del> ഖ			16,400°	15,000°	12,300°	7,600°	
25	ര <del>-</del> മ			17,500°	15,600°	14,000°	10,500°	
20	ro <del>_</del> oı		20,900°	18,700°	16,200°	14,300°	12,700°	6,000°
15	ര <del>-</del> മ	27,800°	24,900°	20,200°	17,000°	14,700°	12,900°	8,000°
10	ro <del>−</del> o1	39,900°	27,900°	21,600°	17,800°	15,000°	12,900°	9,100°
5	ര <del>_</del> ഖ	17,700°	29,700°	22,600°	18,200°	15,100°	12,700°	9,400°
0	ര <del>_</del> മ	12,700°	29,600°	22,500°	18,000°	14,800°	12,100°	8,200°
-5	ശ <del>_</del> ഖ	12,800°	25,100°	21,200°	17,000°	13,700°	10,800°	
-10	ര <del>_</del> മ			18,500°	14,800°			
								max. reach 46 ft
9	ro <del>−</del> oı							5,300°

### **Recommended attachments upon request**



Height





Center of rotation



4-point supported

The lift capacity values are stated in imperial pounds (lbs). In accordance with ISO 10567, the lift capacity values represents 75 % of the static tipping loads or 87% of the hydraulic lifting force (marked °). On solid and level ground the values apply to a swing range of 360°. The (...) values apply in the longitudinal direction of the undercarriage. The weights of the attached load hoisting equipment (grab, load hock, etc.) must be deducted from the lift capacity values. The working load of the lifting devise must be observed. In accordance with the EN 474-5 for object handling application hose rupture valves on the boom and stick cylinders, an overload warning device and the lift capacity table in the cab are required. The machine has to be supported on a level ground for object handling application.



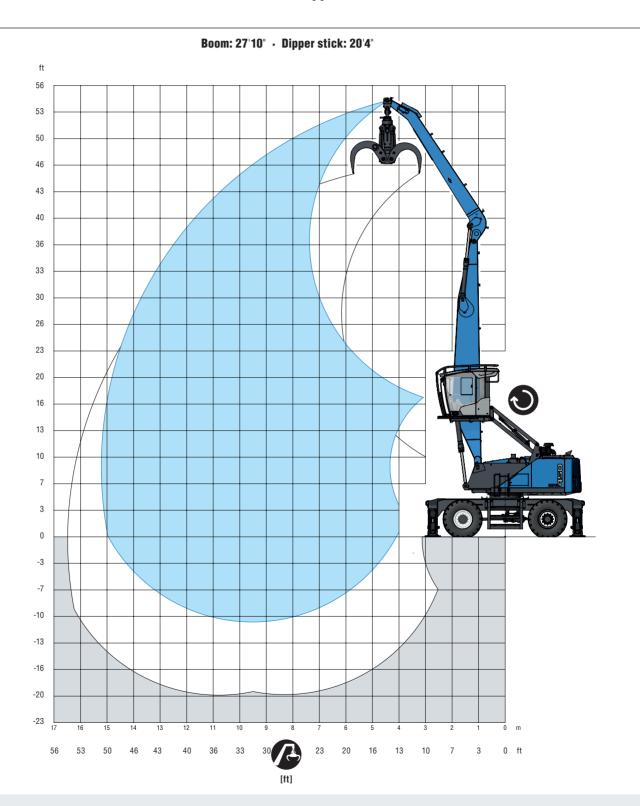






### **REACH**

# $49^{\circ}2^{\circ}$ with dipper stick









16





### **LIFTING CAPACITY**

**(** 

<b>A</b> į									
		15 ft	20 ft	25 ft	30 ft	35 ft	40 ft	45 ft	50 ft
50	ro <del>≖</del> on			9,500°					
45	ro <del>≖</del> oı			13,000°	10,300°				
40	ro <del>≖</del> on			14,700°	13,000°	10,100°			
35	lo <u>_</u> oJ			16,200°	14,600°	12,700°	9,100°		
30	<b>10</b> −01			17,000°	14,800°	13,100°	11,800°	6,600°	
25	to <u>_</u> oJ			17,800°	15,300°	13,400°	11,800°	9,500°	
20	to <u>_</u> or		23,500°	18,900°	15,900°	13,700°	12,000°	10,500°	
15	to <u>_</u> oJ	37,000°	26,000°	20,100°	16,500°	14,000°	12,100°	10,500°	5,900°
10	<b>10</b> <u>−</u> 01	11,000°	27,800°	21,100°	17,000°	14,200°	12,100°	10,400°	6,900°
5	lo <u>_</u> oJ	6,700°	20,300°	21,400°	17,100°	14,200°	11,900°	10,000°	6,900°
0	ro <del>≖</del> on	7,200°	15,000°	20,700°	16,600°	13,700°	11,400°	9,400°	
-5	lo <u>_</u> oJ		14,400°	18,900°	15,500°	12,700°	10,400°	8,200°	
-10	<b>10</b> <u>−</u> 01				13,400°	11,000°			
									max. reach 49.9 ft
9	ro <del>≖</del> oı								5,400°

### Recommended attachments upon request



Height



Reach



Center of rotation



4-point supported

The lift capacity values are stated in imperial pounds (lbs). In accordance with ISO 10567, the lift capacity values represents 75 % of the static tipping loads or 87% of the hydraulic lifting force (marked °). On solid and level ground the values apply to a swing range of 360°. The (...) values apply in the longitudinal direction of the undercarriage. The weights of the attached load hoisting equipment (grab, load hock, etc.) must be deducted from the lift capacity values. The working load of the lifting devise must be observed. In accordance with the EN 474-5 for object handling application hose rupture valves on the boom and stick cylinders, an overload warning device and the lift capacity table in the cab are required. The machine has to be supported on a level ground for object handling application.



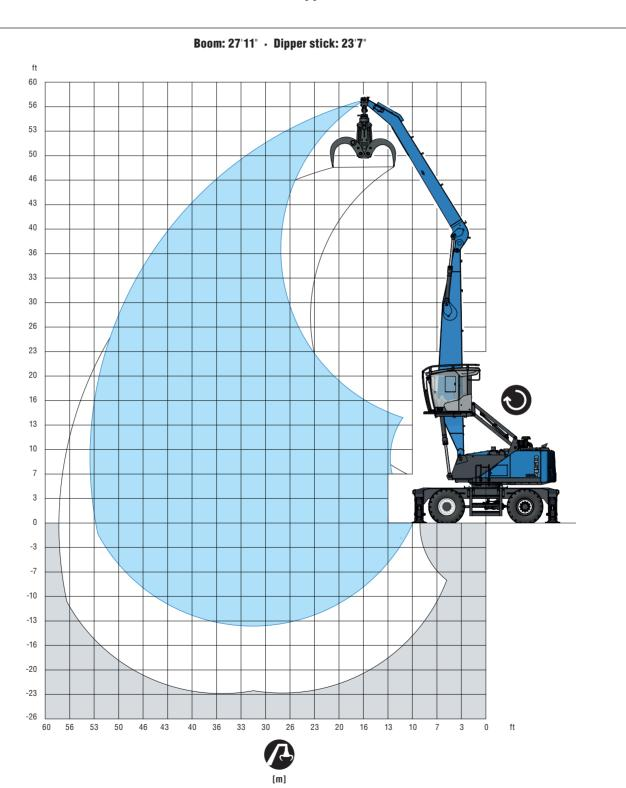






### **REACH**

# $\pmb{52}^{\mathsf{L}}\pmb{6}^{\mathsf{H}} \text{ with dipper stick}$











		15 ft	20 ft	25 ft	30 ft	35 ft	40 ft	45 ft	50 ft
50	ro <del>≖</del> on			10,700°	8,100°				
45	ro <del>_</del> oı				10,700°	8,300°			
40	<b>6</b> 00				12,100°	10,400°	7,700°		
35	to <u>_</u> oJ				13,300°	12,000°	9,900°	6,300°	
30	<b>10</b> <u>−</u> 01				13,800°	12,400°	11,200°	8,600°	
25	to <u>_</u> or			16,400°	14,300°	12,700°	11,400°	10,200°	5,900°
20	to <u>_</u> or			17,600°	15,000°	13,100°	11,600°	10,300°	7,600°
15	to <u>_</u> oJ	26,400°	23,900°	18,900°	15,800°	13,500°	11,800°	10,300°	8,900°
10	<b>10</b> <u>−</u> 01	38,300°	26,400°	20,200°	16,400°	13,800°	11,900°	10,300°	8,900°
5	to <u>_</u> oJ	10,500°	27,700°	21,000°	16,800°	14,000°	11,900°	10,200°	8,600°
0	<b>6</b> 00	8,300°	18,900°	20,900°	16,800°	13,800°	11,600°	9,800°	8,000°
-5	lo <u>_</u> oJ	8,700°	15,500°	19,900°	16,000°	13,200°	11,000°	9,000°	7,000°
-10	<b>10</b> −01		15,000°	17,900°	14,600°	12,000°	9,800°		
									max. reach 53 ft
9	ro <del>≖</del> oı								4,300°

### **Recommended attachments upon request**



Height



Reach



Center of rotation



4-point supported

The lift capacity values are stated in imperial pounds (lbs). In accordance with ISO 10567, the lift capacity values represents 75 % of the static tipping loads or 87% of the hydraulic lifting force (marked °). On solid and level ground the values apply to a swing range of 360°. The (...) values apply in the longitudinal direction of the undercarriage. The weights of the attached load hoisting equipment (grab, load hock, etc.) must be deducted from the lift capacity values. The working load of the lifting devise must be observed. In accordance with the EN 474-5 for object handling application hose rupture valves on the boom and stick cylinders, an overload warning device and the lift capacity table in the cab are required. The machine has to be supported on a level ground for object handling application.











#### www.terex-fuchs.com

Mai 2023. Product specifications and prices are subject to change without notice or obligation. The photographs and/or drawings in this document are for illustrative purposes only. Refer to the appropriate Operator's Manual for instructions on the proper use of this equipment. Failure to follow the appropriate Operator's Manual when using our equipment or to otherwise act irresponsibly may result in serious injury or death. The only warranty applicable to our equipment is the standard written warranty applicable to the particular product and sale and Terex makes no other warranty, express or implied. © Terex Corporation 2023 - Terex, the Terex Crown design, Fuchs and Works For You are trademarks of Terex









•